



SURAJ SCHOOL



Delhi Road, Rewari - 123106

A Global Senior Secondary CBSE English Medium School





Summer Holiday Homework (2024-25)

CLASS-III

"Summers are back

Holidays are here

Days of Fun

Have just begun

We can stroll here & there

We can roll here & there

We can sleep when we want

It's the time to beat the heat

With a Yummy Ice-cream treat."

















SURAJ SCHOOL



Delhi Road, Rewari - 123106

A Global Senior Secondary CBSE English Medium School





HOLIDAY HOMEWORK (2024-25) CLASS-III

"Genius is one percent inspiration and ninety-nine percent perspiration. As a result, a genius is often a talented person who has simply done all of his/her work on time".

Dear Parent

Summer vacations are full of fun and frolic. We get up early in the morning, play with our friends, go out for picnics and explore new places. There is a lot more to do to make the vacations more interesting, exciting, meaningful and full of fun.

To keep our little ones indoors in the sweltering heat and to utilise their time with constructive and creative activities, we are sending a few activities that would help the child to get a grasp of the work done in the school. Wishing you and your ward an exciting, enriching and exhilarating vacation.

Here are some activities given to help you child become independent and confident:-

INDEPENDENT ME

Make your child independent by making him/ her do various day-to-day activities like:-

- Buttoning and unbuttoning the shirt.
- Learn to wear shoes and socks.
- Taking bath independently.
- Folding their clothes.
- Arranging toys properly in the cupboard.
- Learn how to zip their school bag and clothes.

IMBIBING SOCIAL SKILLS

'Alone we can do so little; together we can do so much.'

Encourage your child to:-

- Greet with a smile when someone comes to the house.
- Go outdoors and play with his/her friends.
- Share the toys and things with their friends and siblings.
- Use magical words THANK YOU, SORRY, EXCUSE ME and PLEASE.
- Sit at the dining table with the family to eat using proper table manners.

Note: Kindly go through the instructions carefully and do the needful accordingly.

- a) Classes I-II entire Homework to be done in the given worksheets
- b) Detailed homework to be done in the concerned subject notebook
- c) Well labelled Holiday homework to be submitted to the concerned Class Teacher/Subject Teacher on Wednesday July 05, 2024.

Wishing you all a very Happy Summer Break!!



Follow Us: -









Note: Make a seperate notebook of holiday homework for all subjects and take a printout of the workbook.

English

- 1) Learn lesson 1 and 2.
- 2) Write 15 writing pages in a Holiday homework notebook.

English Grammer

Question mark or full stop?				
1.	What is your name			
2.	I am outside			
3.	Look at the cat			
4.	Can you play with me			
5.	Do you have a dog			
6.	Ilike the color red			
7.	Iloveschool			
8.	Will you read this book			



Rearrange the Following

हिन्दी



- 1. पाठ 1 से 3 तक याद करो।
- 2. 10 पेज सुलेख लिखो।



उचित संजा से खाली स्थान भरिए:

तितली	पतंग	घर	कोयल	मछली
शेर	आसमान	दिल्ली	बच्चे	आम

				N.
1	जगल	का	राजा	ह

- 2. फूल पर _____ बैठी है|
- 3. मोहन का _____ है।
- 4. पिता जी बाज़ार से _____ लाए हैं|
- 5. बगीचे में _____ खेल रहे हैं।
- रमेश _____ उड़ा रहा है।
- 7. _____ नीला है|
- 8. तालाब में _____ तैर रही है|
- 9. _____ गाना गा रही है।
- 10. लालकिला _____ में है|

SURAJ EDUCATION

वचन

निम्न वाक्यों में कोष्ठक में से सही शब्द चुनकर खाली स्थान भरो -

1.	बच्चा	झूल रहा है।	(झूला / झूले)
			1 0 1 0 1

- 2. रामू दिन में भी ---- देखता है। (सपना/सपने)
- गहरा नहीं था। (कुँआ/कुँए)
- मेरे पास रबर के हैं। (खिलौना / खिलौने)
- 5. काँव काँव कर रहा था। (कौआ/कौए)
- गमले में लगाओ। (पौधा/पौधे)
- 7. मैदान में घास चर रहा है। (घोड़ा/घोड़े)
- मेज़ पर रखी है। (किताब / किताबं)
- पंड़ पर बैठा है। (तोता/तोते)
- 10. बाहर ठंडी चल रही है। (हवा / हवाएँ)
- 11. पाठशाला चला गया। (लड़का/लड़के)
- 12. राम ---- पढ़ रहा है। (कहानी/कहानियाँ)
- 13. चूहा कुतर गया। (कपड़ा/कपड़े)
- 14. आकाश में उड़ रही हैं। (चिड़िया / चिड़ियाँ)





Mathematics

- 1. Learn and make a chart of tables 2 to 20.
- 2. Page no 1 to 50 revision in rough notebook.

Roman Numerals 1 to 100

91	=	XCI
92	=	XCII
93	=	XCIII
94	=	XCIV
95	=	XCV
96	=	XCVI
97	=	XCVII
98	=	XCVIII
99	=	XCIX
100	=	C



- 1. Write Roman Numerals(1 to 50) in a notebook.
- 2. Make a chart of Roman Numerals chart 1 to 50.

Roman Nur	mera	S
-----------	------	---

Name: _____

Translate these Roman numerals.

XII LXXI LXXI

LXXI C

Write these numbers in Roman numerals.

37	45	
98	51	
64	74	30
19	88	
23	5	20



MATHS

Write the Successor.

1.2245

5.8870

2.5678

6.3456

3.5690

7.1245

4.4679

8.5023

Write the predecessor.

4567

7708

6743

2325

5609

1111

7777

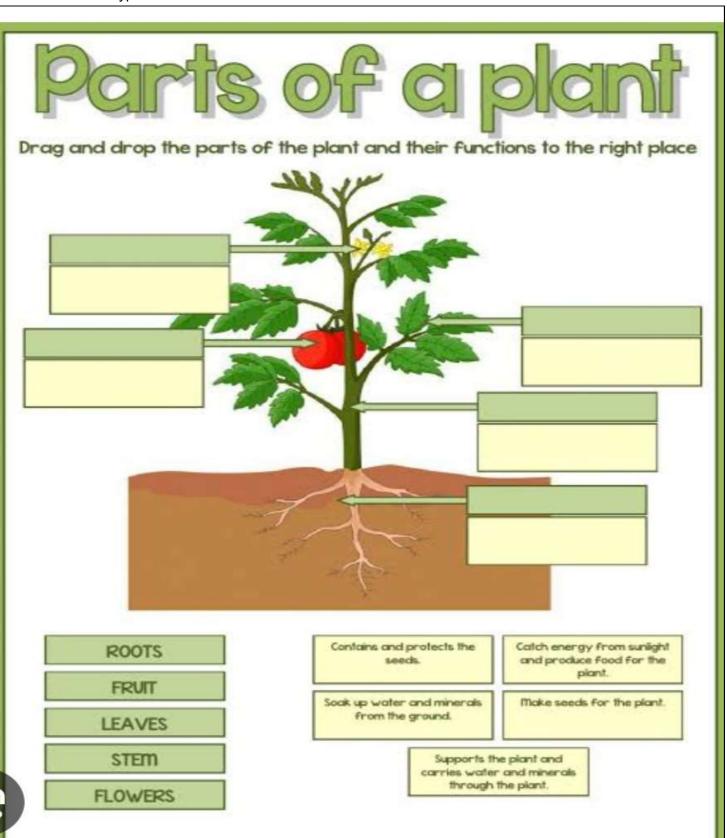
3456

A successor always tells after and A predecessor always tells before.



Science

- 1. Learn Chapter 1 to 3 (Question/answers, Exercises)
- 2. Paste different types of leaves in scrapbook and write their names also.
- Draw a chart of types of animals.





Living and nonliving things





The term living thing refers to things that are now or once were alive. A nonliving thing is anything that is never alive.

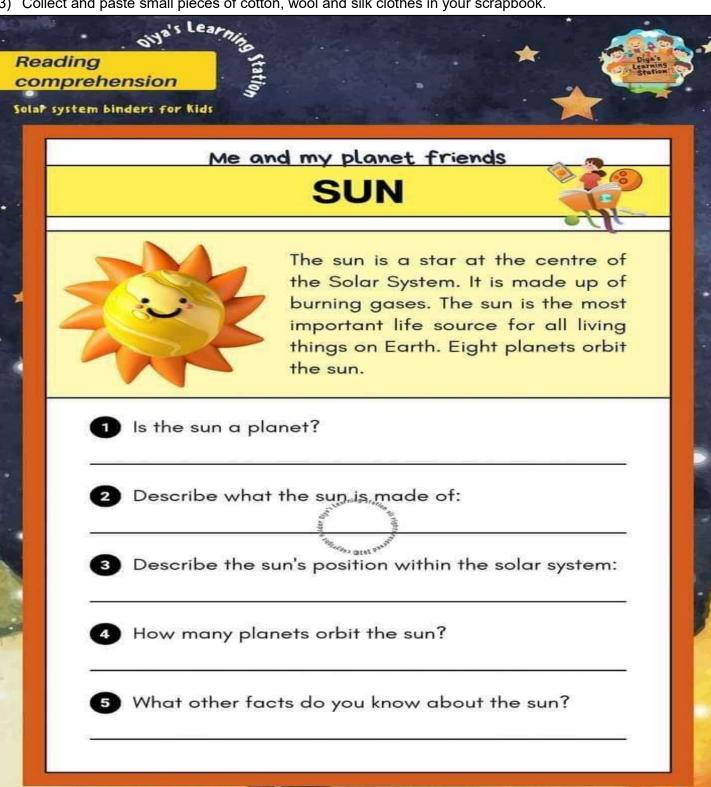
Observe the things and write living and nonliving on the blanks.

furniture	 water	
baseball	 flower	
car	leg	
bracket	butterfly	
straw	horse	
reindeer	 mop	
border	 kangaroo	
donkey	 whale	
turnip	 frock	

Social Studies



- 1) Learn lesson 1 to 3.
- Collect pictures of different sources of water and paste them in your scrapbook.
- 3) Collect and paste small pieces of cotton, wool and silk clothes in your scrapbook.



© copyright holder Diya's tearning Station all rights reserved 2022

Reading comprehension Solar system binders for kids

Me and my planet friends

EARTH

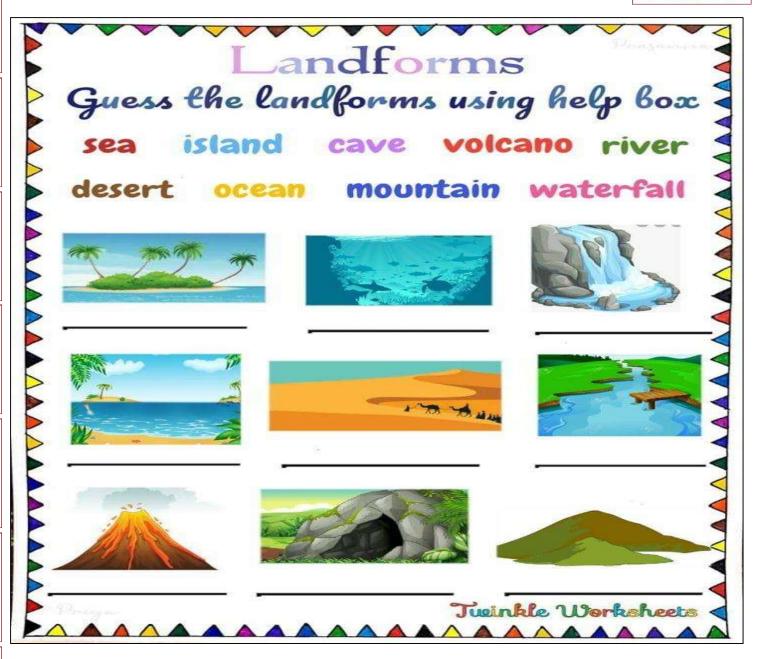


Earth is the third planet from the sun. "Earth" means "the ground". It is the largest of the planets in the Solar System and has one moon. Earth has water, sun and food meaning that life is sustainable on Earth.

- How did Earth get its name?
- 2 How many other planets are largest than Earth?
- 3 What does "sustainable" mean?
- 4 Why are living things able to survive on Earth?
- 5 What other facts do you know about Earth?

© copyright holder Diya's Cearning Station all rights reserved 2822





Computer

- 1) Read and Learn lesson-1
- 2) Draw a computer system and label it on a chart.

General Knowledge

- 1) Write 05 current affairs everyday.
- 2) Write and learn States and Capitals of India.